UPHOLSTERY COLLECTION

OUR IMPRESSION OF THE SHAPE CHANGES DEPENDING ON THE FABRIC'S TEXTURE AND PATTERNING, CONTEMPORANEITY OR CLASSICALITY. AND THAT MAKES THE CHOICE CRUCIAL TO THE PIECE' PRESENTATION IN DIFFERENT INTERIOR SETTINGS.

Friends & Founders' SELECTED upholstery collection offers a wide range of fabrics and leathers for contract and residential use. The variety of upholsteries allows for better adaptability as their different qualities determine suitability for specific settings and uses.

Friends & Founders offers a wide selection of lasting standard fabrics from leading manufacturers but also provides more exclusive selected collections for higher - end interior designs.

SELECTED BY


FRIENDS & FOUNDERS

THE UPHOLSTERY CREATE CHARACTER.



DESIGN





FRIENDS & FOUNDERS creates designs with the future in mind. That means we carefully select materials and processes so as to be as conscientious about their impact as possible.

We believe in creating products that last. For us that means our products should be durable and easy to maintain. We believe in a production cycle of use, re-use, and material re-cycle when a product's useful life is over. And we want our customers to have this holistic view when choosing new pieces



ΙN

MIND

- not to see furniture as going out of style with the seasons but as durable, beautiful objects they will live with.

With these thoughts in mind Friends & Founders is now launching a new collection for sustainable upholstery. The majority of this collection bears the EU Ecolabel and offers a range of durable fabrics made of recycled materials or sustainably produced leathers.

LEATHER

COLLECTION



SELECTED by FRIENDS & FOUNDERS

THE LEATHER COLLECTION features a range of lasting classic The strong selection is available in intense contemporary colour and exclusive leathers from our selected partners SØRENSEN LEATHER, CA-MO and NEVOTEX. The natural leather collection ranges ANILINE LEATHER / SEMI ANILINE LEATHER AND CHROME FREE LEATHER, suitable for Friends & Founders' collections of upholstered furniture.

The selected leathers have a clear environmental ambition where sustainability is the key word. The majority of the collection bears the EU Ecolabel and offers a range of sustainable leathers.

palettes or in soft tones and genuine earthy shades.

All Friends & Founders' selected European leathers are genuine. Each type of leather has its own characteristics and different quality. The selection feature classic durable and elegant smooth leathers, suitable for contract or residential use. The selected collection also offer exquisite silky soft grain leathers, such as ROYAL NUBUCK AND DUNES, characterized with a subtle texture and a velvety like touch. Suitable for high - end interiors.



LEATHER COLLECTION



ROYAL NUBUCK - SØRENSEN LEATHER

ROYAL NUBUCK is high-end. It's an exquisite leather with a subtle texture and a velvety-like touch. The silky, smooth surface makes it ideal for items you can reach out and touch.

items you can reach out and touch.	HIDE SIZE ORIGIN	5.0 - 5.5 m2 European rawhide
The collection ranges an extensive array of natural colours, which vary	SURFACE	Smooth, velvety
depending on the hide. They span a spectrum of rich earthy hues, featuring a subtle gradation of shades from dark to medium to light.	FINISH	grain structure Natural with a Scotch-guard protection
All with a discrete natural grain that's unique to each hide.	TANNAGE	Chrome
The luxurious collection ROYAL NUBUCK, with its genuine earthy tones, seduces your senses.	ENVIRONMENT USE COLOURS	No chrome VI Residential use 11 COLOURS

ANILINE LEATHER 1.4 - 1.6 mm 5.0 - 5.5 m2

TYPE THICKNESS HIDE SIZE

WWW.SORENSENLEATHER.COM

DUNES - SØRENSEN LEATHER



DUNES ANILINE LEATHER characterizes of its natural look, subtleness and sublime tactile feel. A special process involving sanding, buffing and applying a special type of leather oil to the surface gives it that almost velvety touch. At the same time, DUNES boasts a matt look that's raw with a touch of understated elegance.	TYPE Thickness Hide Size Origin Surface	ANILINE LEATHER 1.1 – 1.3 mm 4.5 – 5.5 m2 European rawhide Smooth, velvety grain structure
Part of DUNES' extra appeal are the subtle, natural markings which bring a unique personality to each hide. A delicious patina will appear over time. In fact, the more you use DUNES, the more the leather becomes shinier and smoother.	Finish Tannage Environment USE COLOURS	Special leather oil Chrome-free NORDIC SWAN Medium use 7 COLOURS

WWW.SORENSENLEATHER.COM



CHALLENGER - NEVOTEX

CHALLENGER is a durable chrome free semi aniline leather with a soft grain and elegant appearance. Manufactured in Italy from European raw hides which appears without natural marks.	TYPE Thickness Hide Size	SEMI ANILINE LEATHER 1.1 – 1.3 mm 5 m2
This exclusive product has been manufactured with a clear environ- mental ambition where sustainability is the key word.	Origin Surface	European rawhide Smooth, soft grain structure
Friends & Founders have selected a strong palette of 8 most useful earthy colours.	Finish Tannage USE	Natural Chrome-free Medium use
WWW NEVOTEX COM	COLOURS	8 COLOURS

WWW.NEVOTEX.COM



DAKAR - NEVOTEX

DAKAR leather is a classic and elegant smooth Aniline with a silky surface due to the waxed smooth grain. DAKAR looks stunning on design furniture due to its characteristic classic leather look. Besides, it is a durable leather due to the treated strong finish and therefore suitable for contract use as well as residential. DAKAR is produced in ITALY and the full collection ranges 32 traditional and useful colours. From colourful and intense palettes to soft tones in genuine earthy shades.	TYPE Thickness Hide Size Origin Surface Finish Tannage Environment USE COLOURS	ANILINE LEATHER 1.0 - 1.2 mm 4.0 - 4.5 m2 European rawhide Smooth grain silky soft touch Transparent wax Chrome OEKO-TEX 100 Contract use 32 COLOURS
WWW.NEVOTEX.COM		



BOLERO - CA-MO

BOLERO is a slightly corrected semi aniline leather with natural grain and a soft touch. BOLERO has a strong finish and are recommended for the private- as well as the contract market. The raw material is grain leather from Australian raw hides. BOLERO is chrome tanned but produced without the use of PCP and CFC which are damaging to the environment. All CAMO leather is dyed through. Available in BLACK & BRANDY.	TYPE Thickness Hide Size Origin Surface Finish Tannage Environment USE COLOURS	SEMI ANILINE LEATHER 0.8 - 1.0 mm 4.2 m2 Australian rawhide Natural grain soft touch Natural Chrome No chrome VI Contract use 2 COI QUIRS
WWW.CA-MO.COM	COLOURS	2 COLOURS

HOME



SELECTED by FRIENDS & FOUNDERS

The RESIDENTIAL collection offers a rich selection of sophisticated classic and contemporary fabrics for medium to hard use, all suitable for Friends & Founders' collections of upholstered furniture. The collection feature a wide palette of upholstery in the exclusive range. The selection showcase natural fabric compositions with rich Bouclé or velvet textures and exclusive subtle woven fabrics with unique and eye-catching patterns and surfaces. Available colours range from vibrant, bold and intense dark to pure sensual natural shades.

Explore the collection of beautiful and desirable fabrics from DEDAR & SAHCO and more.





RESIDENTIAL COLLECTION



KARAKORUM - DEDAR

KARAKORUM is a bouclé wool and viscose fabric, inspired by precious Astrakhan fur. Comfortable and bulky with a soft hand-fee

Textured and soft to the touch, bouclé fabrics combines strength with a comfortable hand-feel. From the natural fibres of wool, the collection enhances the spontaneity typical of craftsmanship, in which irregularity is a vital element of the fabric's preciousness.

DEDAR KARAKORUM is one of our favourites and featured on Friends & Founders' upholstery collection for FF, LA PIPE and NOVEL series.

WWW.DEDAR.COM



A JOY - DEDAR

The twill design of diagonal lines create a unique look and add extra character. A Joy combines a rich linen warp with a bouclé wool weft. Textural and irregular, A JOY is a fabric that enhances the tradition and style of 20th century materials. Comfortable with a soft hand-feel.

WWW.DEDAR.COM

TYPF COMPOSITION WEIGHT WIDTH MARTINDAL F SURFACE USE COLOURS

TYPF

WFIGHT

WIDTH

USE COLOURS

SURFACE

COMPOSITION

MARTINDALE

WOOL TWILL 53%CV 37%WO 8%LI 2%PA g/ml 1560 140 cm - 55.12 in 40.000 Soft hand-feel, twill design, rich texture Residential use 2 COLOURS

WOOL CANVAS

Soft hand-feel,

Residential use 3 COLOURS

135 cm - 53.15 in

g/ml 1008

40.000

54%WO 32%CO 13%PAN 1%PA

canvas design, rich texture

WOOL BOUCLÉ

g/mi 1040 130 cm - 51.18 in 40.000

Soft hand-feel,

8 COLOURS

bulky rich texture Residential use

g/ml 1040

42%WO 33%CV 24%CO 1%PA



ATHERINI - DEDAR

A densely packed chevron motif creates a hard wearing jacquard fabric. The extremely simple graphic stroke, whose impact lies in repetitio evokes the movement of a shoal of silver sides, the tiny fish that skim the surface of the sea floor.

WWW.DEDAR.COM

UPUPA - DEDAR

The chevron motif, an archetypal textile weaving technique, is interpreted into a textural language. A graphic stroke of extreme simplicity teams up with the spontaneity and expressive richness of soft textural yarns, to offer a solution for upholstery applications.

WWW.DEDAR.COM

NIMBUS - DEDAR

A soft wool bouclé fabric reminiscent of puffy clouds. An uneven surface and textural richness are the distinctive features of this fabric The delicate colour palette, including natural tones and darker shades, enhances the intrinsic nature of wool.

WWW.DEDAR.COM

TIGER MOUNTAIN - DEDAR

XYLOPHONE - DEDAR

WWW.DEDAR.COM

TIGER MOUNTAIN is high-end. Inspiration drawn from Tibetan carpets which were discovered in the West during the seventies, was used to complete important artistic and design research. A fascinating design as it is open to subjective "imaginative" interpretation, with magical tigers, curious guardians of many mysteries and a map featuring unknown places. A jacquard velvet boasting strong personality, expressive and highly regarded.

An exquisite quality of Italian-made cotton velvet that is soft,

versatile and hard-wearing. A palette of 69 colours comprising striking, traditional and neutral shades.

An Australian virgin wool canvas of contemporary inspiration. Resistant and hard-wearing, Xylophone features a rich texture,

with a soft hand-feel. Suitable for urban and Scandinavian interiors

WWW.DEDAR.COM

WWW.DEDAR.COM

ADAMO & EVA - DEDAR



TYPE

USE

TYPE COMPOSITION

MARTINDAL F

WEIGHT

SURFACE

WIDTH

USE COLOURS

> RICH VELVET WITH DESIGN 63%CV 37%CO g/ml 720 138 cm - 54.33 in 40.000 Soft hand-feel. smooth nap lively, slightly crushed Residential use 3 COLOURS



Safire's coarse surface structure gives a subtle handwoven appear-ance that is both unique and dynamic, adding a special and unique dimension to this upholstery fabric. The thick bouclé and chenille yarns contribute to its wooly handle and soft appeal but also gives a vibrant two-tone effect. The colour palette includes both quiet natural shades and strong, bold combinations.

WWW.SAHCO.COM

SAFIRE - SAHCO

STEP - SAHCO

With its graphic design of parallel repeated ribs, Step is a modern interpretation of a classic twill rendered in chenille yarn. The yarn-dyed tonal colours create a subtle and sophisticated diagonal stripe on a textile that has a soft and gentle handle. Step is offered in a wide palette of twenty-three beautiful shades.

WWW.SAHCO.COM



COTTON VELVET COMPOSITION 100%00 g/ml 630 140 cm - 55.12 in WEIGHT WIDTH 50.000 Soft hand-feel, MARTINDALE SURFACE smooth nap lively short-pile velour Residential & Contract use Medium use (SENSITIVE FABRIC) COLOURS 69 COLOURS



TYPF COMPOSITION WFIGHT WIDTH MARTINDALE SURFACE USE COLOURS

JACQAURD CHEVRON 59%PES 41%CO g/ml 1079 g/mi 1079 140 cm - 55.12 in 40.000 Dense woven structure Chevron design, textured Residential & Contract use Medium/Hard Use 2 COLOURS

TYPF COMPOSITION WEIGHT WIDTH MARTINDALE SURFACE USE COLOURS

SOFT TEXTURAL CHEVRON 28%CV 27%PAN 26%WO 10%PES 5%LI 4%CO g/ml 926 140 cm - 55.12 in 33.000 Soft woven structure Chevron design, textured Residential use 4 COLOURS

COMPOSITION WEIGHT WIDTH MARTINDAL F SURFACE

USE COLOURS

TYPE

WOOL BOUCLÉ 70%WO 15%CO 10%PA 5%PFS g/ml 1040 140 cm - 55.12 in 40.000 Soft hand-feel, smooth nap bulky rich texture Residential use 8 COLOURS

TYPF COMPOSITION

WEIGHT WIDTH SURFACE

LISE COLOURS

CHENILLE BOUCLÉ 43% VISCOSE, 17% POLY ACRYLIC, 15% NEW WOOL, 9% COTTON, 8% LINEN, 8% POLYESTER g/lin 1013 140 cm - 55.12 in 44.000 Soft hand-feel smooth dynamic vibrant two-tone effect Residential & Contract use Medium/Hard Use 17 COLOURS

TYPE COMPOSITION WEIGHT WIDTH MARTINDALE SURFACE USE COLOURS

CHENILLE TWILL 48%COTTON, 30% VISCOSE, 22% POLYESTER g/lin 890 140 cm - 55.12 in 40.000 Soft hand-feel, geometric design Residential & Contract use Medium/Hard Use 23 COLOURS

CONTRACT

COLLECTION



SELECTED by FRIENDS & FOUNDERS

Friends & Founders presents an extended collection of sustainable upholstery minded for contract use, all suitable for Friends & Founders' collections of upholstered furniture. The majority of the collection bears the EU Ecolabel and offers a range of fabrics made of recycled materials or sustainably-produced leathers. The CONTRACT collection present a strong and wide selection of upholstery for hard use sourced from leading manufacturers with extra focus on environment, durability and maintenance. Our premium partners are $\mbox{KVADRAT}$ / MAHARAM / NEVOTEX.





CONTRACT COLLECTION



REED - SAHCO

This upholstery fabric has a small, graphic design created by interweaving two contrast coloured yarns. The linen in the construction of Reed gives the fabric a grainy textured appearance, when mixed with cotton and viscose, which adds to its natural handle. Nine colour ways range from classic to more dynamic.

WWW.SAHCO.COM

TYPE	GEOMETRIC COTTON WEAVE
COMPOSITION	56% COTTON 26% VISCOSE
	18% LINEN
WEIGHT	g/lin 1180
WIDTH	134 cm - 53 in
MARTINDALE	80.000
SURFACE	Natural handle,
	two-coloured, textured
USE	Residential & Contract use
	Hard use
COLOURS	9 COLOURS

RECYCLED WOOL

140 cm - 55.12 in

Natural handle,

Hard use 21 COLOURS

WOOL BOUCLÉ

100.000 Silky handle,

Hard use

41 COLOURS

COTTON VELVET

100% COTTON

g/lin 520

140 cm - 55.12 in

94% NEW WOOL 6% NYLON g/lin 765

tightly woven bouclé, textured

Residential & Contract use

two-coloured, textured

Residential & Contract use

10% NYLON

g/lin 510

100.000

45% RECYCLED WOOL 45% NEW WOOL WORSTED

TYPE

WEIGHT

WIDTH

USE

TYPE

WEIGHT

SURFACE

COLOURS

WIDTH

USE

TYPF

WEIGHT

WIDTH

SURFACE

COLOURS

USE

COMPOSITION

MARTINDALE

COMPOSITION

MARTINDALE

MARTINDAL F

SURFACE

COLOURS

COMPOSITION



CLAY - SAHCO

Bringing together both natural beauty and a sense of finesse, the creative team have mixed colours of yarn in warp and weft to create an elegant yet casual fabric. The result has a unique structured surface that adds and extra dimension to any interior design scheme. With a back cloth that gives extra stability, Clay is perfect for upholstering furniture

The colours are inspired by the designer's love of both art and interiors and include cool shades of cement, blue, and salvia but also the natural shades of wood and clay.

WWW.SAHCO.COM

FOSS - KVADRAT

Foss is an upholstery textile with a vibrant yet simple expression. Created by Norwegian textile designer Tone Barnung and coloured by Danish designer Louise Sigvardt, it unites natural and man-made materials. Three to four different melange or uni coloured yarns - in different thicknesses - are combined in each colour way. The shiny viscose and thick linen yarns give the surface of Foss a subtle shimmer

Foss also has a tactile feel, in addition to its sophisticated lustre. Though it is primarily made of wool, it offers the tactile dry touch usually associated with pure linen textiles.

WWW.KVADRAT.COM

RELATE - KVADRAT

Relate is a sophisticated twill weave upholstery textile designed by Patricia Urquiola made from Trevira CS, which has a soft hand resembling natural fibres.

The versatile palette for Relate comprises 35 colour ways and expresses confident colour combinations by combining warm notes with closely related nuances. Relate is suitable for contract and private use.

WWW.KVADRAT.COM

SAVANNA - KVADRAT

Savanna and Medina are upholstery textiles, which combine different types of yarns and materials to offer distinctive depth and richness. Both have been created by acclaimed Danish designers, Aggebo & Henriksen.

The designers blended varns with contrasting characters to give the fabric elegant, sophisticated and individual structures: both textiles fuse shiny varns, matt varns and bouclé varns. As a result, they each feature a rich, irregular surface, which reveals an eye-catching play of details when seen from close up.

WWW KVADRAT COM

SUNNIVA 3 - KVADRAT

Sunniva blends colours and surface textures to create a rich fabric. Each colour way brings together two tones of wool, woven into a fine, tweed-like pattern which is then given a glossy sheen due to the linen viscose varn.

Sunniva 3 is offered in thirty-five sophisticated colours. Alongside a wide selection of neutrals and basics is a warm group of soft browns and clay and brick tones as well as a cooler selection of greys and greens ranging from light aqua to dark forest. Additional hues of pink and dark red are also included creating a palette that is grown up, masculine and elegant.

WWW.KVADRAT.COM



RE-WOOL - KVADRAT

Crafted using 45% recycled wool, Re-wool is a rich upholstery textile with a sustainable profile. The textile is partly made by reusing scraps from Kvadrat's yarn spinners in the UK. 'The idea was to create a both honest and environmentally friendly textile with a poetic feel by recycling leftover material from Kvadrat's own production', explains designer Margrethe Odgaard.

Reminiscent of colourful stitchings on a darker background, Re-wool features exceptional depth of colour, creating a dynamic play on the textile's surface when applied to furniture.

WWW.KVADRAT.COM



VIDAR - KVADRAT

Originally designed by Fanny Aronsen, Vidar has been re-coloured by Raf Simons, with shades ranging from moss green, dark aubergine, ruby red and midnight blue through to brick and earth tones, and easy neutrals.

The gentle satin surface finish of the weave contrasts with the deep shadowy tones in the depths, giving a multifaceted richness to the intense colours in the range. Tightly woven, without the irregularities of the other bouclé fabrics within this collection, Vidar has an inviting texture, which variously recalls blackberries, orange peel or the comforting close-knit texture of a favourite sweater.

WWW.KVADRAT.COM



HARALD - KVADRAT

A closely-woven, very short-pile velour, Harald brings the fresh, soft texture of cotton to a direction less velvety textile. The intense colour offered by this matte velour places the focus strongly onto the silhouette of the upholstered object, emphasising its shape and contours.

Harald comes in a new colour palette conceived by Raf Simons offering a particularly large selection of vivid keynote tones, including primrose yellow, burnt orange, raspberry, lavender, aubergine and dark nint green, alongside more natural tones. Harald is a durable fabric suitable for use as curtains as well as in upholstery.

WWW KVADRAT COM



FIORD 2 - KVADRAT

Fiord is a versatile woollen upholstery textile with a subtle threedimensional look. Originally designed by Norwegian designer Tone Barnung, it comes in refreshed colours created in collaboration with Louise Sigvardt.

The construction of Fiord combines a mélange yarn with a uni coloured varn that creates pearl-like dots that play across the textile's surface. This sophisticated expression reflects a key source of inspiration behind the design: moonlight glittering like pearls on the rippling waters of a Norwegian fjord.

WWW.KVADRAT.COM

TYPE	WOOL MELANGE
COMPOSITION	92% NEW WOOL WORSTED
	8% NYLON
WEIGHT	g/lin 500
WIDTH	140 cm - 55.12 in
MARTINDALE	60.000
SURFACE	textured feel,
	uni coloured 3D look
	tactile touch
USE	Residential & Contract use
	Hard use
COLOURS	39 COLOURS

140 cm - 55.12 in 100.000 Soft hand-feel. smooth nap lively short-pile velour Residential & Contract use Medium use (SENSITIVE FABRIC) 39 COLOURS



COMPOSITION WEIGHT WIDTH MARTINDALE SURFACE USE COLOURS

COTTON LINEN 76% LINEN 21% COTTON 3% POLYESTER g/lin 786 140 cm - 55 12 in 45.000 Natural handle two-coloured, textured Residential & Contract use Hard use 17 COLOURS

TYPE COMPOSITION

WEIGHT WIDTH MARTINDALE SURFACE USE COLOURS

WOOL MELANGE 76% NEW WOOL WORSTED 11% VISCOSE 8% NYLON 5% LINEN g/lin 510 145 cm - 57 in 100.000 Silky handle, natural feel tactile touch Residential & Contract use Hard use 29 COLOURS

TYPE WEIGHT WIDTH MARTINDALE SURFACE USE COLOURS

TWILL 100% TREVIRA CS g/lin 450 140 cm - 55.12 in 80.000 Plain geometric design Residential & Contract use Hard use 35 COLOURS

TYPF COMPOSITION

WEIGHT WIDTH MARTINDALE SURFACE

USE COLOURS

BOUCLÉ 34% POLYESTER 31% NEW WOOL 26% POLYACRYLIC 4% COTTON 3% NYLON 2% LINEN g/lin 681 140 cm - 55.12 in 45.000 textured feel, Rich irregular surface tactile touch Residential & Contract use Medium/Hard use 12 COLOURS

TYPE COMPOSITION

WEIGHT WIDTH SURFACE

USE COLOURS

NATURAL TWEED 58% NEW WOOL 25%VISCOSE 8% LINEN 5% NYLON 4% POLYESTER g/lin 593 140 cm - 55.12 in 50.000 textured feel, Rich irregular surface tactile touch Residential & Contract use Medium/Hard use 35 COLOURS

LOOP - KIRKBY



A staple in Kirkby Design's library of sophisticated plains, Loop, a flattened bouclé weave, is offered in a comprehensive palette of on-trend shades including Petal, Evergreen and Olive, as well as a considered selection of modern neutrals.

WWW.KIRKBYDESIGN.COM

TYPE	BOUCLÉ	
COMPOSITION	46% PC 23% WO 15% CO	
12%	PA 4% PL	
WIDTH	140 cm - 55.12 in	
MARTINDALE	60.000	
SURFACE	Natural handle,	
	two-coloured, textured	
USE	Residential & Contract use	
	Medium/Hard Use	
COLOURS	25 COLOURS	

MERIT - MAHARAM



MERIT is an upholstery textile designed by Maharam Design Studio. Predominantly crafted from recycled material, it offers a rich texture and the pronounced colour depth traditionally associated with wool. Merit has a soft, dimensional surface. Voluminous yarns are held in place by fine mélange yarns. Weathered and solid fibre effects are produced using two different types of dye, which delivers eye-catching colour richness.

TYPE COMPOSITION	RECYCLED 76% POST-CONSUMER RECYCLED POLYESTER, 24% POLYESTER
WEIGHT	g/lin 510
WIDTH	140 cm - 55.12 in
MARTINDALE	100.000
SURFACE	Stain Repellent
	two-coloured, textured
USE	Contract
	hard use
COLOURS	43 COLOURS

EROS - NEVOTEX

WWW.MAHARAM.COM

EROS velvet chenille-like fabric in the lower price range is suitable for contract use and projects with high quantities.	TYPE COMPOSITION	VELVET CHENILLE 51% AKRYL, 40% POLYESTER, 9% VISKOS
It is highly durable and available in a wide range of colours. Eros fabric is characterized by its soft and velvety feel and its slightly crushed surface creates a playful expression.	WEIGHT WIDTH MARTINDALE SURFACE	560 gr/lm 140 cm - 55.12 in 50.000 Soft hand-feel,
WWW.NEVOTEX.COM	105	smooth nap lively , slightly crushed
	USE COLOURS	Contract hard use 43 COLOURS
	COLOURS	

SELECTED COLLECTION

The requirements and standards for furniture upholstery change from country to country and depend on intended use. Criteria may be set for sustainability, fire safety, environmental impact, maintenance, or aesthetics in which design and expression work together with fabric choice. Friends & Founders' SELECTED upholstery collections in price groups 1 through 7 have been tested in order to guarantee the material and its workmanship according to our own high standards.

PREFERRED SUPPLIERS

Customers may also specify collections from our partners that are not included in the SELECTED range. Note that all upholstery must be tested and approved by our quality department before processing the order.

COM / COL

We also accommodate COM/COL sourcing. Customers own material (COM / COL) need to be tested and approved by Friends & Founders according to testing procedures. Minimum test samples size 30 x 30 cm (smaller samples will be rejected). Prolonged lead time may be expected (approximately + 2 weeks for test and approval). Surcharge / administration fee for handling test samples may occur. COM / COL orders may be subject to a minimum order quantity per item.

PRODUCTIO Ν AND ENVIRONME ΝΤ



WΕ BELIEVE ΙN TOGETHER WΕ MAKE

RASMUS HILDEBRAND CEO and co-founder of Friends & Founders

The entire Friends & Founders collection is manufactured in european countries and especially Scandinavia. We strive to keep production as local as possible and believe in supporting manufacturing that is closer to home, besides lessening environmental impact, producing more locally means we can better guarantee quality and safe working environments.

Our collection today is stronger than ever. An early decision to manufacture in Europe and especially in Scandinavia turned out to be a wise choice for several reasons. First, it has allowed us to closely manage the quality and crafting processes for our products. And that control allows us more flexibility in meeting a customer's specific requirements. It also means shorter lead times.

Our products meet the high standards of the contract market. Even retail customers benefit from these strict guarantees on quality and durability.

We invite customers and end-users to get in touch. A process where we work closely together always presents the best opportunities.

GOOD COLLABORATION SITS AT THE HEART OF GREAT IDEAS AND ACCOMPLISHMENTS.

ТНЕ FUTURE. CAN DIFFERENCE А

And we hope our name Friends & Founders is a reminder of this invitation to work together.

Thinking of sustainability from the start of the design process has been key to Friends & Founders' business.


We create designs for the future. That means creating products that will physically endure. It also means assessing environmental impact and striving always for improvement. Both of those considerations inform the selection of our raw materials and production steps.

We have worked specifically on transportation processes to improve efficiencies from factory to client. Recently Friends & Founders developed a new concept for transportation and packaging optimization, OPTS, aimed at decreasing environmental impact.

Friends & Founders strives to avoid producing overstock in order to optimize consumption of raw materials and reduce waste. With that in mind it's natural that we maintain a maketo-order production cycle. It provides another way to promote a healthier consumer cycle and to work against a culture of rapid consumerism. We believe in the future. Together we can make a difference with our consumption choices.

COLLECTION OVERVIEW

PIPE CHAIR





BLACK SAHCO REED 006

BRASS

CA-MO BOLERO BRANDY







DEDAR KARAKORUM 003

PIPE WOOD



BLACK DEDAR KARAKORUM 003



SMOKED DEDAR KARAKORUM 003





BLACK NEVOTEX DAKAR LEATHER 0842



DESIGN BY IDA LINEA HILDEBRAND 2014

PIPE CHAIR, featured in full upholstery. Frame options in powder coated BLACK or BRASS / CHROME plated steel.

Upholstery available in a wide range of fabrics and leathers suitable for contract and residential use. Experience the SELECTED COLLECTION in the upholstery catalogue.

DIMENSIONS H 81 / W 59 / D 55 cm H 31.9 / W 23.2 / D 21.7 in

SEAT HEIGHT 46 cm / 18.1 in

THE COLLECTION FEATURES A DINING CHAIR, COUNTER CHAIR, BARSTOOL AND LOUNGE CHAIR

DESIGN BY IDA LINEA HILDEBRAND 2019

PIPE WOOD, featured in full upholstery. Frame options in BLACK or SMOKED wood.

Upholstery available in a wide range of fabrics and leathers suitable for contract and residential use. Experience the SELECTED COLLECTION in the upholstery catalogue.

DIMENSIONS H 81 / W 59 / D 55 cm H 31.9 / W 23.2 / D 21.7 in SEAT HEIGHT 46 cm / 18.1 in DESIGN BY IDA LINEA HILDEBRAND 2014

PIPE COUNTER chair, featured in full upholstery. Frame options in powder coated BLACK or BRASS / CHROME plated steel.

Upholstery available in a wide range of fabrics and leathers suitable for contract and residential use. Experience the SELECTED COLLECTION in the upholstery catalogue.

DIMENSIONS H 100 / W 59 / D 55 cm H 39.4 / W 23.2 / D 21.7 in

SEAT HEIGHT 65 cm / 25.6 in

THE COLLECTION FEATURES A DINING CHAIR, COUNTER CHAIR, BARSTOOL AND LOUNGE CHAIR

PIPE HIGH CHAIR



COM KVADRAT MASAI 0242

DESIGN BY IDA LINEA HILDEBRAND 2014

PIPE BAR chair, featured in full upholstery. Frame options in powder coated BLACK or BRASS / CHROME plated steel.

Upholstery available in a wide range of fabrics and leathers suitable for contract and residential use. Experience the SELECTED COLLECTION in the upholstery catalogue.

DIMENSIONS H 110 / W 59 / D 55 cm H 43.3 / W 23.2 / D 21.7 inv

SEAT HEIGHT 75 cm / 29.5 in

THE COLLECTION FEATURES A DINING CHAIR, COUNTER CHAIR, BARSTOOL AND LOUNGE CHAIR

PIPE LOUNGE



DEDAR XYLOPHONE 002



SAHCO REED 006

> SØRENSEN ROYAL NUBUCK LAVA





DEDAR TIGER MOUNTAIN 001



DEDAR COM VELVET

DESIGN BY IDA LINEA HILDEBRAND 2015

PIPE LOUNGE SWIVEL, featured in full upholstery. Available with fixed base or return swivel.

Upholstery available in a wide range of fabrics and leathers suitable for contract and residential use. Experience the SELECTED COLLECTION in the upholstery catalogue.

DIMENSIONS H 77.5 / W 83.5 / D 78 cm H 30.5 / W 32.9 / D 30.7 in SEAT HEIGHT 42.5 cm / 16.7 in

THE COLLECTION FEATURES A DINING CHAIR, COUNTER CHAIR, BARSTOOL AND LOUNGE CHAIR

DESIGN BY IDA LINEA HILDEBRAND 2015

 $\ensuremath{\mathsf{PIPE}}$ LOUNGE, featured in full upholstery. Available with fixed base or return swivel.

Upholstery available in a wide range of fabrics and leathers suitable for contract and residential use. Experience the SELECTED COLLECTION in the upholstery catalogue.

DIMENSIONS H 77.5 / W 83.5 / D 78 cm H 30.5 / W 32.9 / D 30.7 in SEAT HEIGHT 41 cm / 16.1 in

THE COLLECTION FEATURES A DINING CHAIR, COUNTER CHAIR, BARSTOOL AND LOUNGE CHAIR

NOVEL



DESIGN BY IDA LINEA HILDEBRAND 2018

NOVEL chair, featured in full upholstery. Available in optional one colour or in Friends & Founders' SELECTED 2-coloured design.

Upholstery available in a wide range of fabrics and leathers suitable for contract and residential use. Experience the SELECTED COLLECTION in the upholstery catalogue.

DIMENSIONS H 73 / W 65 / D 59 cm H 28.7 / W 25.6 / D 23.2 in SEAT HEIGHT 44 cm / 17.3 in

FF CHAIR / CUBIC

BLACK CA-MO BOLERO BRANDY

> CHROME CA-MO BOLERO BRANDY

BLACK

LEATHER DAKAR BLACK

CHROME

DEDAR A JOY 001



FF CHAIR / ROUNDED

FF CANTILEVER / CUBIC



BLACK SØRENSEN DUNES ANTHRAZITE



CHROME SØRENSEN DUNES ANTHRAZITE

DESIGN BY IDA LINEA HILDEBRAND 2018

FF CHAIR, featured with upholstered seat and back. Available in optional CUBIC or ROUNDED design. Metal frame available in powder coated BLACK or CHROME plated steel.

Upholstery available in a wide range of fabrics and leathers suitable for contract and residential use. Experience the SELECTED COLLECTION in the upholstery catalogue.

DIMENSIONS H 75 / W 55 / D 55 cm H 29.5 / W 21.7 / D 21.7in SEAT HEIGHT 46 cm / 18.1 in

THE COLLECTION FEATURES A DINING CHAIR AND CANTILEVER CHAIR

DESIGN BY IDA LINEA HILDEBRAND 2018


FF CANTILEVER CHAIR, featured with upholstered seat and back. Available in optional CUBIC or ROUNDED design. Metal frame available in powder coated BLACK or CHROME plated steel.

Upholstery available in a wide range of fabrics and leathers suitable for contract and residential use. Experience the SELECTED COLLECTION in the upholstery catalogue.

DIMENSIONS H 75 / W 55 / D 65 cm H 29.5 / W 21.7 / D 25.6in SEAT HEIGHT 46 cm / 18.1 in

THE COLLECTION FEATURES A DINING CHAIR AND CANTILEVER CHAIR

FF CANTILEVER / ROUNDED



SØRENSEN ROYAL NUBUCK OFF WHITE

MY CHAIR



B L A C K OPEN BACK

MY CUSHION



MY 02 DEDAR BOUCLÉ BEIGE



OUR BENCH



BLACK STRING WEAVE BACK



MY CHAIR NET



STRING WEAVE BACK

BLACK

DESIGN BY IDA LINEA HILDEBRAND 2013

MY CHAIR armchair in powder coated steel. Featured with an open or string weave back. Available with a super durable / UV resistance coating for sunny environments. INDOOR & OUTDOOR

Optional cushions in outdoor fabrics from DEDAR.

DIMENSIONS H 81 / W 58.5 / D 50 cm H 31.9 / W 23 / D 19.7in SEAT HEIGHT 46 cm / 18.1 in

THE COLLECTION FEATURES A CHAIR AND BENCH FOR INDOOR AND OUTDOOR USE.

DESIGN BY IDA LINEA HILDEBRAND 2014

Cushion in foam, fully upholstered. INDOOR & OUTDOOR

Upholstery available in a range of exclusive fabrics in outdoor quality, suitable for contract and residential use. Experience the SELECTED COLLECTION in the upholstery catalogue.

DIMENSIONS DIA 41 / H 2 cm DIA 16.1 / H 0.8 in DESIGN BY IDA LINEA HILDEBRAND 2013

OUR BENCH in powder coated steel. The two-and-a-half seater sofa is featured in string weave back. Available with a super durable / UV resistance coating for sunny environments. INDOOR & OUTDOOR

Optional cushions in outdoor fabrics from DEDAR.

DIMENSIONS H 81 / W 133.5 / D 50 H 31.9 / W 52.6 / D 19.7in SEAT HEIGHT 46 cm / 18.1 in

THE COLLECTION FEATURES A CHAIR AND BENCH FOR INDOOR AND OUTDOOR USE

OUR CUSHION



DESIGN BY IDA LINEA HILDEBRAND 2014


Cushion in foam, fully upholstered. INDOOR & OUTDOOR

Upholstery available in a range of exclusive fabrics in outdoor quality, suitable for contract and residential use. Experience the SELECTED COLLECTION in the upholstery section.

DIMENSIONS 115 X 41 / H 2 cm 45.3 X 16.1 / H 0.8 in

KNOCKOUT LOUNGE TABLE

KNOCKOUT HIGH TABLE



BLACK

BLACK TOP MARBLE BASE BELGIUM BLUE

DESIGN BY IDA LINEA HILDEBRAND 2013

KNOCKOUT TABLE featured in untreated selected Swedish or European marble, honed satin finish. Top in powder coated solid aluminium. Available with a super durable / UV resistance coating for sunny environments. INDOOR & OUTDOOR

SQUARE HIGH DIA 60 / H 55 DIA 23.6 / H 21.7 SQUARE LOW DIA 60 / H 45 DIA 23.6 / H 17.7 PYRAMID DIA 35 / H 55 DIA 13.8 / H 21.7 ROUND DIA 35 / H 55 DIA 13.8 / H 21.7	DIMENSIONS	cm	inches
	SQUARE LOW PYRAMID	DIA 60 / H 45 DIA 35 / H 55	DIA 23.6 / H 17.7 DIA 13.8 / H 21.7

THE COLLECTION FEATURES LOUNGE TABLE, HIGH TABLE AND DINING TABLE

DESIGN BY IDA LINEA HILDEBRAND 2013

KNOCKOUT HIGH TABLE featured in untreated selected Swedish or

European marble, honed satin finish. Top in powder coated solid aluminium. Available with a super durable / UV resistance coating for sunny environments. INDOOR & OUTDOOR

DIMENSIONS

DIA 60 / H 95 cm DIA 23.6 / H 37.4 in

THE COLLECTION FEATURES LOUNGE TABLE, HIGH TABLE AND DINING TABLE

KNOCKOUT DINING TABLE





DESIGN BY IDA LINEA HILDEBRAND 2013

KNOCKOUT DINING TABLE featured in untreated selected European marble, honed satin finish. Stem available in powder coated BLACK / WHITE or CHROME plated steel.

DIMENSIONS

DIA 110 / H 75 cm DIA 43.3 / H 29.5 in

THE COLLECTION FEATURES LOUNGE TABLE, HIGH TABLE AND DINING TABLE

Reservations are made for product sales material imagery that deviates from the sold item. The appearance of natural raw materials changes from time to time.

WHITE WHITE STEM MARBLE CARRARA

CHROME CHROME STEM MARBLE CARRARA

BLACK STEM MARBLE BELGIUM BLUE

BLACK CHROME

CHROME STEM MARBLE BELGIUM BLUE

SAW SOLID

BLACK

2 PARTS TOP

SOLID ASH

BLACK ROUNDED WOOD

ASH VENEER

SAW ROUNDED

SAW MARBLE

WHITE MARBLE PELE DE TIGRE / CARRARA





DESIGN BY IDA LINEA HILDEBRAND 2013

SAW TABLE, available in solid ash, stained satin finish. Frame in black powder coated metal. The collection is featured in BLACK or SMOKED ASH, sourced from FSC-certified forests.

TESTED AND APPROVED ACCORDING TO THE HIGHEST EUROPEAN STANDARDS FOR STRENGTH / DURABILITY AND STABILITY (EN15372:2008)

STANDARD DIMENSIONS

78.7 x 31.5 in 200 x 80 cm 250 x 95 cm 300 x 100 cm 98.4 x 37.4 in 118.1 x 39.4 in 340 x 110 cm 133.9 x 43.3 in

HEIGHT 75 cm / 29.5 in

THE COLLECTION FEATURES DINING AND WORK TABLES IN BOTH STANDARD AND CUSTOM SIZES

DESIGN BY IDA LINEA HILDEBRAND 2014

SAW TABLE, available in ash veneer, stained satin finish. Frame in black powder coated metal. The collection is featured in BLACK ASH, sourced from FSC-certified forests.

TESTED AND APPROVED ACCORDING TO THE HIGHEST EUROPEAN STANDARDS FOR STRENGTH / DURABILITY AND STABILITY (EN15372:2008)

STANDARD DIMENSIONS

230 X 90 cm 90.6 x 35.4 in

HEIGHT 75 cm / 29.5 in DESIGN BY IDA LINEA HILDEBRAND 2014

SAW TABLE, available in untreated selected European marble, honed satin finish. Frame in black powder coated metal. The collection is featured in WHITE or BLACK MARBLE.

FRAME TESTED AND APPROVED ACCORDING TO THE HIGHEST EUROPEAN STANDARDS FOR STRENGTH / DURABILITY AND STABILITY (EN15372:2008)

STANDAD DIMENSIONS


230 X 90 cm 90.6 x 35.4 in

HEIGHT 75 cm / 29.5 in

THE COLLECTION FEATURES TABLES AND DESKS IN BOTH STANDARD AND CUSTOM SIZES

Reservations are made for product sales material imagery that deviates from the sold item. The appearance of natural raw materials changes from time to time.

SAW DESK MARBLE



MARBLE PELE DE TIGRE / CARRARA

BLACK MARBLE MARQUINA

DESIGN BY IDA LINEA HILDEBRAND 2014

SAW DESK TABLE, available in untreated selected European marble, honed satin finish. Frame in black powder coated metal. The collection is featured in WHITE or BLACK MARBLE or in TRAVERTINE.

FRAME TESTED AND APPROVED ACCORDING TO THE HIGHEST EUROPEAN STANDARDS FOR STRENGTH / DURABILITY AND STABILITY (EN15372:2008)

STANDAD DIMENSIONS

150 X 60 cm 59.1 x 23.6 in

HEIGHT 75 cm / 29.5 in

THE COLLECTION FEATURES TABLES AND DESKS IN BOTH STANDARD AND CUSTOM SIZES

Reservations are made for product sales material imagery that deviates from the sold item. The appearance of natural raw materials changes from time to time.

POND

CLEAR GREY

BRONZE

DESIGN BY IDA LINEA HILDEBRAND 2017

POND LOUNGE TABLE, featured in hardened glass, high gloss finish. UV glued / seamless joints. Available in three translucent colours – CLEAR, GREY SMOKE, and BRONZE.

DIMENSIONS	cm	inches
SMALL	DIA 45 / H 45	DIA 17.7 / H 17.7
LARGE	DIA 75 / H 35	DIA 29.5 / H 13.8

168

SHELVISH







SMOKED

DESIGN BY IDA LINEA HILDEBRAND 2013

SHELVISH COLLECTION, available in ash wood, stained satin finish. Incl brass details. Distance between shelves 330 mm (A4). All units can be connected in order to build a custom system. The collection is featured in BLACK, GREY or SMOKED ASH, sourced from FSC-certified forests.

DIMENSIONS	cm	inches
SMALL	H 80 x 80 x 40	H 31.5 x 31.5 x 15.7
MEDIUM	H 115 x 80 x 40	H 45.3 x 31.5 x 15.7
HIGH	H 150 x 80 x 40	H 59.1 x 31.5 x 15.7
CONNECTED	H 80 x 160 x 40	H 31.5 x 63.0 x 15.7



PARIS NIGHTS COLLECTION



PENDANT





DESIGN BY IDA LINEA HILDEBRAND 2019

PARIS NIGHTS LIGHTING COLLECTION, featured in NIGHT BLACK ARTS MIGHTS LIGHTING COLLECTION, realtined in Might bLACK satin finish metal and white mouth blown opal glass. All fixtures fitted with textile cords. Incl black metal canopy for ceiling suspension. Dimmable. Source LED G9 / MAX 5W 230V. Light source included. INDOOR USE ONLY

DIMENSIONS	cm	inches
PENDANT SMALL	H 34 x DIA 25 H 40 x DIA 34	H 13.4 x DIA 9.8 H 15.7 x DIA 13.4
DESK	H 47.5 x DIA 25 H 125 x DIA 34	H 18.7 x DIA 13.4 H 18.7 x DIA 9.8 H 49.2 x DIA 13.4
TLOOK	11 123 X DIA 34	11 47.2 X DIA 13.4

THE COLLECTION FEATURES PENDANTS, DESK LAMPS, AND FLOOR LAMPS

LA LAMPE COLLECTION









DESIGN BY IDA LINEA HILDEBRAND 2013

LA LAMPE LIGHTING COLLECTION, featured in NIGHT BLACK satin Finish metal. Floor base in selected European marble, honed satin finish. All fixtures fitted with textile cords. Incl black metal canopy for ceiling suspension. Dimmable. Source E27 / MAX 20W 230V (Light source is not included). INDOOR USE ONLY

DIMENSIONS	cm	inches
PENDANT	H 11 x DIA 15	H 4.3 x DIA 5.9
WALL	H 60 x 30	H 23.6 x 11.8
FLOOR	H 130 x 60	H 51.2 x 23.6

THE COLLECTION FEATURES PENDANTS, WALL LAMPS, AND FLOOR LAMPS

BOXER DESK













TRAVERTINE BEIGE

DESIGN BY IDA LINEA HILDEBRAND 2019

BOXER LIGHTING COLLECTION, featured in NIGHT BLACK satin finish metal. Shade in white mouth blown opal glass. Base in selected European marble, honed satin finish. All fixtures fitted with textile cords. Dimmable. Source LED G9 / MAX 5W 230V. Light source included. INDOOR USE ONLY

DIMENSIONS	cm	inches
DESK	H 50 x 14	H 19.7 x 5.5

THE COLLECTION FEATURES DESK LAMPS AND FLOOR LAMPS

PENDANT

WALL

FLOOR

WHITE BLACK

BOXER FLOOR



WHITE PELE TIGRE



BELGIUM BLUE



SWEDISH KOLMÅRDEN



DESIGN BY IDA LINEA HILDEBRAND 2019

BOXER LIGHTING COLLECTION, featured in NIGHT BLACK satin finish metal. Shade in white mouth blown opal glass. Base in selected European marble, honed satin finish. All fixtures fitted with textile cords. Dimmable, Source LED G9 / MAX 5W 230V. Light source included. INDOOR USE ONLY

DIMENSIONS	cm	inches
FLOOR	H 120 x 21.5	H 47.2 x 8.5

THE COLLECTION FEATURES DESK LAMPS AND FLOOR LAMPS

MIRÓ MIRÓ COLLECTION















CLEAR LARGE


DESIGN BY IDA LINEA HILDEBRAND 2015

MIRÓ MIRÓ COLLECTION ranges mirrors for wall mounting with a small round table for your favourite artefacts.

Featured in CLEAR glass or shaded with a warm BRONZE or sophisticated GREY SMOKE tint. Available in a variety of sizes and different shapes. The oval versions have been designed so they may be mounted both horizontally and vertically. The detachable table is available in BLACK or in BRASS.

DIMENSIONS	cm	inches
ROUND	DIA 50	DIA 19.7
ROUND LARGE	DIA 80	DIA 31.5
OVAL VERTICAL	H 100 x 50	H 39.4 x 19.7
OVAL HORIZONTAL	H 50 x 100	H 19.7 x 39.4

ARC COLLECTION



DESIGN BY IDA LINEA HILDEBRAND 2016

ARC COLLECTION ranges arc shaped mirrors for wall mounting. Featured in CLEAR glass or shaded with a sophisticated GREY SMOKE tint.

DIMENSIONS	cm	inches
SMALL	200 x 65	78.7 x 25.6
LARGE	230 x 80	90.6 x 31.5

CASTLE COLLECTION





SMALL





MEDIUM





LARGE

DESIGN BY IDA LINEA HILDEBRAND 2013

CASTLE PLANTER COLLECTION made of light weight 100% recycled aluminium, uniquely sand casted by hand.

Available in super durable / UV resistance coating for sunny environments. The collection is featured in BLACK or RAW blasted textured finish. Optional drainage - predefined for drilling. INDOOR & OUTDOOR

DIMENSIONS	cm	inches
SMALL	H 30 x DIA 60	H 11.8 x DIA 23.6
MEDIUM	H 60 x DIA 60	H 23.6 x DIA 23.6
LARGE	H 50 x DIA 120	H 19.7 x DIA 47.2

STAND OUT COLLECTION



STAND OUT MARBLE BASE BELGIUM BLUE

DESIGN BY IDA LINEA HILDEBRAND 2018

STAND OUT COAT STAND, featured in powder coated steel and BLACK European marble. Optional hangers in powder coated string metal.

DIMENSIONS

200 x 65 x 20 cm 78.7 x 25.6 x 7.9 in